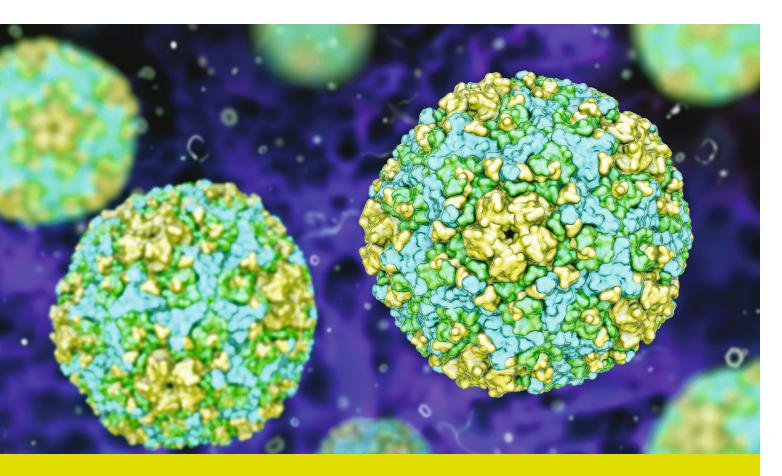
Vaccsheet



Avacc[®] **5:** A first-in-class inactivated-virus vaccine against enterovirus D68



At a glance



Technology

Inactivated virus produced in a well-established Vero cell system (Cell-Vacc).



Target Enterovirus D68 (EV D68)



Status

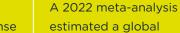
& schedule

likely 2 doses.

Pre-clinical studies in mice and dose-response studies are completed.

Route of administration

Intramuscular injection;



estimated a global EV D68 infection prevalence of 4%. The analysis included studies in 41 countries around the globe (including sick and presumed healthy subjects) showing prevalences ranging from 0 to 74%.¹

Unmet need







Vaccsheet

Enterovirus D68 infection

In 2014, an outbreak of respiratory illness and neurological impairment in North America drew global attention to infections by enterovirus D68.² Though the virus was not new – it was first described in 1962³ - its association with severe illness, mainly in children, led to surveillance programs in many countries.¹ Since then, several countries have reported a biennial cyclical rise in EV D68 infections, which are temporally associated with rises in confirmed cases of acute flaccid myelitis (AFM)⁴ and influenzalike illness.⁵ EV D68 infection is a global public health concern. The estimated infection prevalence varies widely by region and study, but a 2022 meta-analysis puts the combined prevalence (combined random effect rate) at 4%.¹

Concept: A first-in-class inactivated-virus vaccine

Avacc 5 is a concept vaccine against EV D68 infection. Based on an inactivated virus, the vaccine is designed for intramuscular administration.

Technology: A safe and well-established production platform

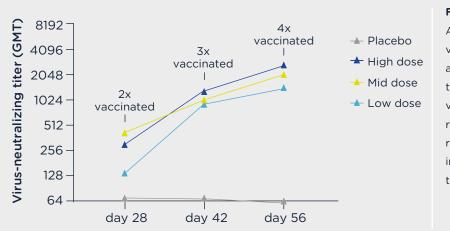
The EV D68 vaccine is produced on Intravacc's cell-based platform (Cell-Vacc), cultured on our proprietary, cGMP-grade, regulatory-approved Vero cells. Successfully used in viral vaccine development and large-scale production since 1987, this mature cell-based platform also includes ready-to-use cell banks, downstream purification processes, and full technology transfer. The platform allows fast-track development and generates high-quality, high-yield viral output, which is then purified and inactivated.

Current status: Strong results from immunogenicity studies

Avacc 5 is being developed through to phase I clinical trials under a contract from the U.S. National Institutes of Health (NIH). Vaccine dose, vaccination schedule, and the requirement for an adjuvant have been evaluated in a series of immunogenicity studies. The results showed that Avacc 5 induces high levels of virus-neutralizing antibodies in all vaccinated animals and for all doses tested. The observed protective responses occurred already after two doses (Figure 1). Furthermore, Avacc 5 elicits cross-protection against different clade B2 EV D68 viruses (Figure 2).



Avacc 5



Vaccination with Avacc 5 results in high levels of virus-neutralizing antibodies

Figure 1. Mice vaccinated with Avacc 5 showed increased levels of virus-neutralizing antibodies already after a second dose compared to a placebo. A third and fourth vaccination further increased the recorded virus-neutralizing titer. A response to vaccination was evident in all subjects and at all dose levels tested.

Vaccination with Avacc 5 induces cross-neutralization against clade B2 of EV D68

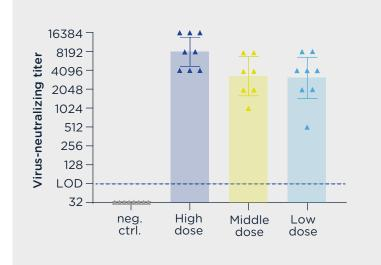


Figure 2. Mice vaccinated with Avacc 5, which is derived from EV D68 clade B1, exhibited high levels of clade B2 cross-neutralizing antibodies. Furthermore crossneutralization against clade D was also demonstrated (data not shown). This response was consistently observed across high, middle, and low doses.

LOD = limit of detection.



Further clinical stages will advance under other partnerships or licensing. Such agreements include access to GMP master seed lots, a scalable and high-yield production process with a full assay panel, a pre-clinical data package, and a tailored transfer package. Next development steps include:

	1 Star	
Manufacturing	Characterization	Regulatory affairs
A GMP master seed lot has been produced and released.	Toxicology studies are planned in 2024.	A phase I clinical trial is planned for end of 2024/beginning of 2025.

Other supportive data and structures for partnership or licensing are available and can be presented in a confidential follow-up meeting.



This project was funded by the National Institute of Allergy and Infectious Diseases of the U.S. National Institutes of Health, Department of Health and Human Services, under Contract *No. 75N93020C00037*.

www.niaid.nih.gov

- ¹ Fall, A. et al. (2022) PLOS Neglected Tropical Diseases. doi: 10.1371/journal.pntd.0010073
- ² Brown, B.A. et al. (2014) Genome Announc. doi: 10.1128/genomeA.01201-14
- ³ Schieble, J.H. *et al.* (1967) J. Virol. doi: 10.1128/jvi.1.3.494-499.1967
- ⁴ Fang, X. and Huda, R. (2020) J. Clin. Neurol. doi: 10.3988/jcn.2020.16.3.376
- ⁵ Fall, A. (2022) J. Clin. Virol. doi: 10.1016/j.jcv.2023.105379

Disclaimer: Intravacc assumes no liability or responsibility for any errors or omissions in the information included in this vaccsheet, including forward looking statements. The information is provided "as is" with no guarantees of completeness, accuracy, or timeliness, and without warranties of any kind, expressed or implied.



Avacc is a registered trademark of Intravacc B.V. Copyright \circledast 2024 Intravacc. All rights reserved.